

#### PAPER NAME

# JOURNAL\_DETERMINASI OF TOTAL PHE NOLIC.pdf

WORD COUNTCHARACTER COUNT5208 Words26852 CharactersPAGE COUNTFILE SIZE11 Pages563.2KBSUBMISSION DATEREPORT DATEMay 17, 2023 6:26 AM GMT+7May 17, 2023 6:27 AM GMT+7

#### • 19% Overall Similarity

The combined total of all matches, including overlapping sources, for each database.

- 15% Internet database
- Crossref database
- 14% Submitted Works database

#### • Excluded from Similarity Report

- Bibliographic material
- Manually excluded text blocks

- 13% Publications database
- Crossref Posted Content database
- Manually excluded sources

#### PAPER • OPEN ACCESS

## Determination of total phenolic content and antioxidant activity of fruit mix from Malino, Gowa Regency, South Sulawesi

To cite this article: Risma Eva Cahyanti et al 2021 IOP Conf. Ser.: Earth Environ. Sci. 911 012085

View the article online for updates and enhancements.

#### You may also like

- <u>Development strategy of passion fruit</u> agro-industry: evidence from South <u>Sulawesi, Indonesia</u>
   R A Nadja, J Langkong, A Amrullah et al.
- Isolation and characterization of Lactic Acid Bacteria (*Lactobacillus sp*) from strawberry (*Fragaria vesca*)
   Resti Fevria and Indra Hartanto
- <u>Development of passion fruit juice</u> <u>beverage</u> Xiang-hao Zhu, Zhen-hua Duan, Yu-xia Yang et al.

The Electrochemical Society

## **241st ECS Meeting**

May 29 – June 2, 2022 Vancouver • BC • Canada Extended abstract submission deadline: **Dec 17, 2021** 

Connect. Engage. Champion. Empower. Acclerate. Move science forward



This content was downloaded from IP address 114.79.38.161 on 30/11/2021 at 01:40

## Determination of total phenolic content and antioxidant activity of fruit mix from Malino, Gowa Regency, South Sulawesi

#### Risma Eva Cahyanti<sup>1</sup>, Yusminah Hala<sup>1</sup>, A. Mu'nisa<sup>1</sup>

<sup>1</sup>Biology Dept, Math and Natural Science Faculty, Makassar University State, Indonesia

#### Email: rismaeva9500@gmail.com

Abstract.<sup>18</sup> his study aimed to determine the total phenolic content and <sup>26</sup> joxidant activity of single fruit extracts and mixtures of tomatoes (Solanum lycopersicum), purple passion fruit (*Passiflora edulis* var. Sims), and strawberries (*Fragaria sp.*) matters, purple passion fruit and strawberries were extracted using 96% ethanol as solvent using the maceration method. retermination of total phenolic content using the Folin-ciocalteu method, measurement of antioxidant activity using the DPPH method  $(1.1_{25})$  diphenyl-2-picrylhydrazil) spectrophotometrically and measuring the degree of activity (pH) asing a pH meter. Data were analyzed using ANOVA with Tukey's further test. The results showed that the total phenolic content of tomatoes, purple passion fruit and strawberries before and after mixing were tomato extract (1,731 mg GAE/g), purple passion fruit extract (1,577 mg GAE/g), strawberry extract (1,917 mg GAE). /g), tomato and purple passion fruit extract (1,758 mg GAE/g), tomato and strawberry extract (2,020 mg GAE/g), strawberry and purple passion fruit extract (1,924 mg GAE/g) and tomation purple passion fruit extract and strawberries (2.107 mg GAE/g). The antioxidant activity showed that there was a significant difference between the purple passion fruit treatments (78.695%), tomatoes and strawberries (86.160%) and tomatoes, purple passion fruit and strawberries (88.328%), but not significantly different from the tomatoes (80.683%), tomatoes and purple passion fruit (82,059 %) as well as the treatment of strawberries (83.690 %), strawberries and purple passion frue  $\frac{12}{12}$  (84.097 %), but significantly different from the BHA control (93.526 %). It can be concluded that the total phenolic content and antioxidant activity of the mixed extracts of the three fruits, namely tomatoes, purple passion fruit and strawberries, were higher than those of the single fruit extracts without mixing.

#### Introduction

A healthy lifestyle is a lifestyle that pays attention to all aspects of health conditions ranging from  $\overline{1}$ food, drink, nutrition consumed and daily behavior. For some people living a healthy life is not easy, especially for those who have busy work so they prefer to consume fast food and drinks. However, consuming fast food and drinks in excess can caused various diseases caused by an increase in free radicals. Free radicals are molecular fragments that contain one or more unpaired electrons in their orbitals. Free radicals are considered dangerous because they can be very reactive in gaining their electron pair. Due to its highly reactive nature and irregular movements, free radicals can cause damage to various parts of living cells and can cause various degenerative diseases [14].

The human body can neutralize free radicals if the amount is not excessive, with an antioxidant

Content from this work may be used under the terms of the Creative Commons Attribution 3.0 licence. Any further distribution of this work must maintain attribution to the author(s) and the title of the work, journal citation and DOI. Published under licence by IOP Publishing Ltd 1

defense mechanism [18]. Antioxidants are compounds that can prevent and slow down the damage caused by free radicals through the inhibition of oxidative mechanisms. Increased production of free radicals formed due to stress factors, excessive consumption of fast food and drinks, ultraviolet radiation, air and environmental pollution resulted in inadequate defense systems, so additional antioxidants from outside the body were needed [1].

Antioxidants outside the body can be obtained in synthetic and natural forms. Synthetic antioxidants such as *buthylated hydroxytoluene* (BHT), *buthylated hydroxyanisol* (BHA), and *ters-butylhydroquinone* (TBHQ) can effectively inhibit oxidation. However, the use of synthetic antioxidants is limited by government regulations because if their use exceeds the limit, they can cause toxins in the body and are carcinogenic, so safe natural antioxidants are needed [17]. Antioxidant compounds that are proven to have high antioxidant potential and activity are found in fruits or vegetables that contain vitamin C, vitamin E, beta-carotene and plants that contain phenolic compounds [12].

Phenolic compounds are compounds that have one or more hydroxyl groups attached to an aromatic ring, so they are easily oxidized by donating hydrogen atoms to free radicals [4]. Epidemiological studies show that the natural antioxidant content found in fruits is beneficial in protecting the human body against damage caused by reactive substances. One of the fruits that contain natural antioxidants are tomatoes, purple passion fruit and strawberries [5]. Malino, Gowa Regency, South Sulawesi is one of the areas that has a diversity of vegetables and fruits.

Tomato plants are developed in several places in Indonesia, one of which is Malino, South Sulawesi. Tomatoes contain nutrients that are very beneficial for the health of the body, especially vitamin A, vitamin C and the antioxidant lycopene. Lycopene, a red pigment found in fruits, is a powerful antioxidant and free radical scavenger. Tomato fruit contains many chemical compounds such as alkaloids, saponins, malic acid, citric acid, amino acids, bioflavonoids including lycopene, fat, projein, fiber, natural sugars in the form of glucose and fructose, minerals and histamine [7].

Signification fruit that is widely cultivated in Indonesia is purple passion fruit or commonly known as sour passion fruit. Purple passion fruit has been developed in several places in Indonesia, one of which is Malino, South Sulawesi [13]. Purple passion fruit is a fruit that has high nutritional value, one of which is the content of antioxidant compounds. Purple passion fruit juice contains lots of vitamin A, vitamin C,  $\beta$ -carotene and flavonoid compounds [8].  $\beta$ -carotene in purple passion fruit has a strong antioxidant effect that can prevent LDL oxidation so as to reduce the risk of atherosclerosis [9].

Strawberries are one of the subtropical plants that have long been cultivated in Indonesia [11]. One of them is strawberries that have been cultivated by several farmers in Malino [10]. Strawberries contain phenolic compounds such as flavonoids, anthocyanins and tannins. Anthocyanins can act as antioxidants and can also be a source of natural dyes [15]. Strawberry fruit (*Fragaria sp.*) acts as protection against cancer cells, prevention of ischemic heart disease, antitumorgenic, anti-inflammatory, antiallergic, antimutagenic and antimicrobial [16].

The high demand for fruit and vegetable consumption means that many people use very varied techniques in consuming fruit. One technique used is to mix several types of fruit and process them into juices and smoothies. This technique is widely used by the community because it can streamline the time to consume fruit, so it is often an option for people who are  $v_{\text{res}}$  busy [6].

The problem that can arise by mixing these fruits is what about the total phenolic content and antioxidant activity of mixed fruit between tomatoes, purple passion fruit and strawberries, are they the same, higher or lower than the tal phenolic content and antioxidant activity of single fruit without being mixed. Determination of the total phenolic content and antioxidant activity of processed fruit is important to determine the health potential of these foods. Therefore, a study was conducted to determine the total phenolic content and antioxidant activity of a mixture of tomatoes (*Solanum lycopersicum*), purple passion fruit (*Passiflora edulis* var. Sims) and strawberries (*Fragaria sp.*) from Malino, Gowa district, South Sulawesi.

#### 2nd ICFST 2021

IOP Conf. Series: Earth and Environmental Science 911 (2021) 012085 doi:10.1088/1755-1315/911/1/012085

**IOP** Publishing

## 2. Materials and Methods

#### 2.1. Fruit sample preparation

The three tomatoes (Solanum lycopersicum), purple passion fruit (Passiflora edulis var. Sims) and strawberries (Fragaria sp.) were washed and then drained and each fruit was weighed as much as 500 grams. The weighed fruit is mashed using a blender.

2. Sample extraction Sample extraction was carried out using the maceration method. Fruit samples that have been mashed in the form of juice are put into glass jars and soaked in 500 mL 96% ethanol. The glass jar containing the fruit sample was covered with aluminum foil. The solution mixture was filtered and the dregs were re-extracted 3 times with the same solvent the results of the immersion were concentrated using an oven to obtain a thick ethanol extract. The extract was calculated as the percentage yield using the formula:

% Ekstract yield =  $\frac{Total \ weight \ of \ extract}{Total \ simplicia \ weight} X \ 100$ 

## 2.3. Phytochemical anal 24 is

Phytochemical analysis was carried out to determine the secondary metabolites contained in the ethanol extract of fruits. The types of secondary metabolites tested qualitatively include [3]:

- a. Alkaloid Test
- Wagner Test

0.1 gram sample was dissolved in 10 ml of methanol. The solution mixture was taken 2 ml of the filtrate and added 1 ml of Wagner's reagent. If the solution has a reddish-brown precipitate, it indicates the presence of an alkaloid group of compounds.

Meyer Test ٠

0.1 gram sample was dissolved in 10 ml of methanol. The solution mixture was taken  $\frac{10}{56}$  l of the filtrate and added 1 ml of Meyer's reagent. If the solution has a yellowish white color, it indicates the presence of alkaloids.

b. Flavonoid Test

The test of Mg and HCl reagents was 0.1 2 am of sample dissolved in 10 ml of methanol. 2 ml of the solution mixture was taken then added 0.05 mg of Mg powder and 1 ml of concentrated HCl, then shaken. A positive test is indicated by the formation of a red, yellow or orange color.

c. Triterpenoid and Steroid Test

0.1 gram sample was dissolved in 2 ml of chloroform and 0.5 ml of acetic anhydride was added and then 2 ml of concentrated sulfuric acid was added through the tube wall. The formation of a brownish or violet ring on the boundary of the solution indicates a positive terpenoid, if a bluegreen ring is formed, it indicates a positive steroid.

d. Tannin Test

0.1 gram sample was dissolved in 10 ml of methanol. The solution mixture was taken 2 ml and added 3 drops of 3% FeCl<sub>3</sub>. If the solution contains a blackish green precipitate, it indicates the presence of tannins.

e. Saponin Test

The 0.5 gram sample was added to 5 ml of distilled water in a test tube. The solution was shaken slowly 281 heated for 2-3 minutes. If the solution forms a stable foam for 15-30 minutes, it indicates the presence of saponins.

#### 2.4. Determination of total phenolic content

a. Determination of phenolic content for control

0.5 grams of gallic acid was diluted by adding 10 ml of ethanol and made up with sterile distilled water until the solution reached 100 ml. 6 pieces of 100 ml erlenmeyer each were added with distilled

**IOP** Publishing

water and given treatment. In erlenmeyer 1 no stock solution was added, while in erlenmeyer 2-6. ml, 2 ml, 3 ml, 5 ml and 10 ml of stock solution were added, respectively. The concentrations used were 10 mg/ml 50 mg/ml, 150 mg/ml, 250 mg/ml and 500 mg/ml. 6 test tubes, where in the tube (blank) 20µl of distilled water was added. Tubes 2-6 were added with 20 µl of stock solution. Then 1.58 ml H<sub>2</sub>O, 100  $\mu$ l *Folin-Ciocalteu* reagent were added to all tot tubes and left for 7 minutes. After that, 300  $\mu$ l of sodium carbonate (Na<sub>2</sub>CO<sub>3</sub>) was added. Stored for 30 minutes in a dark room and calculate the absorbance using a spectrophotometer with a wavelength of 765 nm.

b. Determination of the phenolic content of fruit extracts

Each fruit extract was diluted by weighing a sample of 0.05 grams and adding 5 ml of distilled water (H<sub>2</sub>O). The solution mixture was taken as reach as 20  $\mu$ l was put into a test tube and added 1.58 ml of H<sub>2</sub>O and 100  $\mu$ l of *Folin-Ciocalteu* reagent in a test tube, then left for 7 minutes. After that, 300  $\mu$ l of sodium carbonate (Na<sub>2</sub>CO<sub>3</sub>) was added. Stored for 30 minutes in a dark room and calculate the absorbance using a spectrophotometer with a wavelength of 765 nm. The treatment was repeated 3 times.

The total content of phenolic compounds in the extract was expressed as milligrams of gallic acid equivalent per gram dry weight (mg GAE/g) of the extract [2]. The content of phenolic compounds in fruit extracts can be calculated by the formula:

$$T = C.V/M$$

Information : T : Total phenolic content (mg/g)

C : Concentration calculated from absorbance obtained

V : Volume of test compound (ml)

M : Mass of test compound (mg)

2.5. Antioxidant activity test (DPPH method)

#### a. DPPH Solution Preparation

DPPH was weighed as much as 0.0011 grams and dissolved in 50 ml of methanol in an erlenmeyer. b. Preparation of Test Solution

Each fruit extract was weighed as much as 0.05 grams. Each fruit extract was dissolved with 10 ml of methanol in a sample bottle and then homogenized.

c. Determination of Antioxidant Activity of Fruit Extracts

77 µl of each extract solution was taken and put into a test tube, after which 3 ml of DPPH solution was added. The solution mixture was homogenized and incubated for 30 minutes in the dark. Measurement of antioxidant activity was measured using a spectrophotometer at a wavelength of 517 nm. The treatment was repeated 3 times.

d. Determination of Antioxidant Activity for Standard Solutions BHA (*Butylated Hydroxyanisole*) was weighed as much as 0.025 grams and dissolved in 10 rd of methanol. 3 ml of DPPH solution was taken and 77 µl of BHA solution was added to the test tube. The solution mixture was homogenized and incubated for 30 minutes in the dark. Measurement of antioxidant activity was measured using a spectrophotometer at a wavelength of 517 nm. The treatment was repeated 3 times.

e. Determination of Antioxidant Activity for Blank

Determin tion of antioxidant activity for blanks only used 77 µl of methanol and added 3 ml of DPPH solution. The solution mixture was homogenized and incubated for 30 minutes in the dark. Measurement of antioxidant activity was measured using a spectrophotometer at a wavelength of 517 nm. The free radical scavenging activity of the sample is calculated using the formula:

Free radical scavenging activity (%) =  $\frac{Abs.Control - Abs.Sample}{Abs.Control} X 100 \%$ 

**IOP** Publishing

#### 2.6. pH measurement

Samples of tomatoes, purple passion fruit and strawberries before and after mixing were measured using a pH meter to determine the degree of acidity (pH) of each fruit.

#### 2.7. Data analysis

Data analysis was carried out using ANOVA while to find out the difference between treatments, *Tukey's* further test was carried out. Data were analyzed using SPSS 24.00 for Windows.

## . Results and Discussion

#### 3.1. Yield of tomato, purple passion fruit and strawberry extracts

Tomato, purple passion fruit and strawberry samples were extracted using maceration method using 96% ethanol as solvent. The yield value showed that the extraction of tomatoes, purple passion fruit and strawberries before and after mixing obtained tomato extract as much as 38.351 grams with an extract yield value of 7.670%. Purple passion fruit extract was 61.210 grams with a yield value of 12.242%. Strawberry extract as much as 40.260 grams with a yield value of 8.052%. Tomato and purple passion fruit extracts were 41,683 grams with a yield value of 8.337%. Tomato and strawberry extract as much as 38.972 grams with a yield value of 7.794%. Strawberry and purple passion fruit extracts were 45,420 grams with a yield value of 9.084% and tomato, purple passion fruit and strawberry extracts were 48.944 grams with a yield value of 9.789%. Comparison of the percentage yield of fruit extracts can be seen in Figure 1.

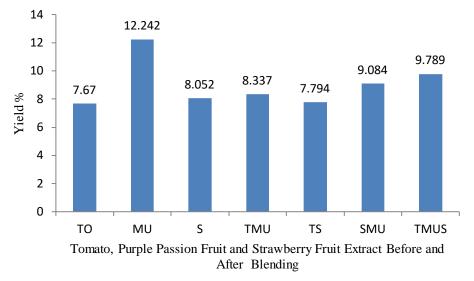


Figure 1. Comparison of yield percentage of tomato, purple passion fruit and strawberry extracts before and after mixing

<sup>45</sup> 3.2. Phytochemical screening

The results of phytochemical screening for several compounds can be determined by a color test using several reagents for groups of alkaloids, flavonoids, triterpenoids and steroids, tannins and saponins. The results of phytochemical screening of tomato, purple passion fruit and strawberry extracts can be seen in Table 1.

			Sample	
Compound	Reactor	Tomato	Purple Passion	Strawberry
Identification			Fruit	
Alkaloid	Mayer	+	+	+
	Wagner	+	+	+
Flavonoid	Mg +HCL Powder	+	+	+
Triterpenoid and	Acetic Acid	+	+	+
steroid	Anhydride+Sulfuric Acid	-	-	-
Tannin	FeCl <sub>3</sub>	+	+	+
Saponin	Hot Aquadest	+	+	+

Table 1. Phytochemical screening results of tomato, purple passion fruit and strawberry extracts

Information :

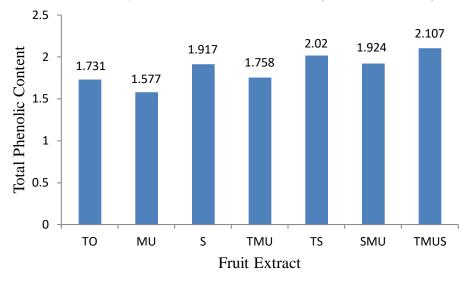
(+) = Gives a positive reaction

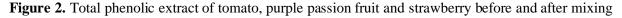
(-) = Gives a negative reaction

The results of the phytochemical screening test for tomato, purple passion fruit and strawberry extracts showed that there was a positive reaction to the secondary metabolite compounds, namely alkaloids, flavonoids, triterpenoids, tannins and saponins.

3.3. Total phenolic content of fruit extract

The top phenolic content of tomato, purple passion fruit and strawberry extracts before and 57 ter mixing was measured using the Folin-Ciocalteu reagent method which is equivalent to gallic acid. The results of the determination of total phenolic showed that the total phenolic content of tomato extract was (1,731 mg GAE/g), purple passion fruit extract (1,577 mg GAE/g), strawberry extract (1,917 mg GAE/g), tomato and purple passion fruit extract was (1,758 mg GAE/g), tomato and strawberry extract (2,020 mg GAE/g), strawberry and purple passion fruit extract (1,924 mg GAE/g) tomato, purple passion fruit and strawberry extract (2.107 mg GAE/g). Comparison of total phenolic from tomato, purple passion fruit and strawberry extracts before and after mixing can be seen in Figure 2.





Where : TO = Tomato M = Purple passion fruit S = Strawberry

TMU = Tomato and purple passion fruit	
---------------------------------------	--

TS = Tomato and strawberry

SMU = Strawberries and purple passion fruit

TMUS = Tomato, purple passion fruit and strawberry

#### 3.4. Antioxidant activity

Measurement of antioxidant activity of tomato, purple passion fruit and strawberry extracts before and after mixing was carried out using the DPPH method. The absorbance of DPPH was measured using a spectrophotometer at a wavelength of 517 nm in order for maximum absorption to occur. The percentage value of free radical scavenging activity was analyzed using the Tukey test to see that the average of each treatment was significantly different or not significantly different. The data table of the results of the Tukey test analysis on antioxidant activity can be seen in Table 2.

 Table 2. Antioxidant activity of tomato, purple passion fruit and strawberry extracts before and after mixing

	Abs	orbance Va			
Treatment	Replay			Average (% DPPH)	
	1	2	3	-	
BHA (control)	92,660	93,730	94,190	93,527 <sup>f</sup>	
Tomato	80,275	80,734	81,040	80,683 <sup>b</sup>	
Purple passion fruit	79,052	78,593	78,440	78,695 <sup>a</sup>	
Strawberry	84,098	83,792	83,180	83,690 <sup>c</sup>	
Tomato and purple passion fruit	81,651	82,569	81,958	82,059 <sup>b</sup>	
Tomato and strawberry	86,697	86,391	85,392	86,160 <sup>d</sup>	
Strawberry and purple passion fruit	84,862	83,945	83,486	84,098 <sup>c</sup>	
Tomato, purple passion fruit and strawberry	88,685	88,532	87,786	88,328 <sup>e</sup>	

Explanation: The same letter shows the results that are "not significantly different" based on Tukey's results with a confidence level of = 0.05

<sup>16</sup>Based on the Tukey test in table 2 it shows that the combination extracts of the three fruits, namely tomatoes, purple passion fruit and strawberries, had the highest antioxidant activity compared to other treatments. The high antioxidant activity of the combination of the three fruits was caused by the compounds contained in each fruit mixer which had high antioxidant activity. The antioxidants found in these three fruits are vitamin C. The content of vitamin C in 100 grams of fruit is 40 mg of tomatoes, 30 mg of purple passion fruit and 56-60 mg of strawberries. This is what causes when combined the three fruits show high antioxidant activity compared to single fruit without being mixed. The antioxidant content in vitamin C can not only fight free radicals in the body but can also improve the immune system and reduce the risk of chronic diseases [9]. This is in line with the results of Hala and Ali (2020) study which stated that the antioxidant capacity of fruits before being mixed was around 0.2727 – 0.2977%, after being mixed the antioxidant capacity was  $0.32^{+2.3}$ %. This shows that mixing fruit in the form of fruit juice does not decrease the antioxidant capacity of the fruit and even tends to increase the antioxidant capacity of the fruit.

The high percentage of treatment of tomato, purple passion fruit and strawberry extracts before and after mixing compared to the negative control (blank) treatment may occur due to the metabolite compounds contained in the three fruit extracts. Based on phytochemical screening, the three fruit extracts, namely tomatoes, purple passion fruit and strawberries, contained alkaloids, flavonoids, saponins, tannins and also a class of terpene compounds such as triterpenoids. Where these compounds have potential as antioxidants. Firdiyani *et al* (2015) stated that compounds that have potential as antioxidants are generally flavonoids, phenolics, alkaloids, saponins, steroids and triterpenoids.

3.5. Degree of acidity (pH) tomatoes, purple passion fruit and strawberries

The degree of acidity (pH) of torestoes, purple passion fruit and strawberries before and after mixing was measured using a pH meter. The results of measuring the degree of acidity (pH) can be seen in Table 3.

 Table 3. The degree of acidity (pH) of tomatoes, purple passion fruit and strawberries before and after mixing

Treatmen	Degree	Of Acidity	(pH)	Average
	Ι	Π	III	
Tomato	4,613	4,597	4,561	4,590
Purple passion fruit	3,093	3,088	3,092	3,091
Strawberry	3,717	3,692	3,708	3,706
Tomato and purple passion fruit	3,353	3,350	3,346	3,350
Tomato and strawberry	3,802	3,796	3,805	3,801
Strawberri and purple passion fruit	3,340	3,337	3,349	3,342
Tomato, purple passion fruit and strawberry	3,573	3,582	3,578	3,578

Fruits have 3 sour taste that varies greatly, from very sour (low acidity) to very sweet [6]. Based on Table 3 shows mat mixing fruit can increase the acidity (pH) of low fruit, namely purple passion fruit (3.091) and can reduce the degree of acidity (pH) of high fruit, namely tomato (4.590) to 3.801. Hala and Ali (2020) in their research stated that the degree of acidity of fruits before mixing ranged from 3.76 for grapes to 4.44 for pears. After mixing the degree of acidity of the fruit to 4.14. This shows that mixing fruit in the form of fruit juice can increase the pH of low fruit (3.76) and lower the pH of high fruit (4.44) to pH 4.14. The thing that causes mixing fruit in the form of fruit juice can increase the pH of high fruit because this is related to  $t_{39}$  pH value of tomatoes which is higher than the pH value of purple passion fruit and strawberries. This shows that the pH value of the mixed fruit used can affect the resulting pH value. Agree with the results of research by Yusmarini *et al* (2015) which states that the results of the analysis show that the addition of watermelon juice will increase the pH value of pineapple juice.

## 4. Conclusion

Based on the results of research that has been done, it can be said that the total phenolic content of tomato (*Solanum lycopersicum*), purple passion fruit (*Passifora edulis* var. Sims) and strawberry (*Fragaria sp.*) extracts after being equivalent to gallic acid showed that the highest total phenolic content was found in strawberry extract, which was 1.917 mg GAE/g, then tomato fruit extract was 1,731 mg GAE/g and purple passion fruit extract was 1,577 mg GAE/g. The antioxidant activity of the extracts of tomatoes (*Solanum lycopersigum*), purple passion fruit (*Passiflora edulis* var. Sims), and strawberries (*Fragaria sp.*) showed that the highest antioxidant activity was found in the extracts of strawberries, namely 82,590%, then tomato fruit extracts, namely 80.683% and purple passion fruit (*Passiflora edulis* var. Sims), and strawberries (*Solanum lycopersicum*), purple passion fruit (*Passiflora edulis* var. Sims), and strawberries, namely 82,690%, then tomato fruit extracts, namely 80.683% and purple passion fruit extract is 78.695% and the total phenolic content and antioxidant activity of a mixture of tomatoes (*Solanum lycopersicum*), purple passion fruit (*Passiflora edulis* var. Sims), and strawberries (*Fragaria sp.*) showed that the highest total phenolic content and antioxidant activity of a mixture of tomatoes (*Solanum lycopersicum*), purple passion fruit (*Passiflora edulis* var. Sims), and strawberries (*Fragaria sp.*) showed that the highest total phenolic content of mitod furties var. Sims), and strawberries (*Fragaria sp.*) showed that the highest total phenolic content of mitod furties var. Sims), and strawberries (*Fragaria sp.*) showed that the highest total phenolic content of mitod furties var. Sims), and strawberries (*Fragaria sp.*) showed that the highest total phenolic content of mitod furties var. Sims), and strawberries (*Fragaria sp.*) showed that the highest total phenolic content of mitod furties var. Sims), and strawberries (*Fragaria sp.*) showed that the highest tota

#### References

- [1] Aditya, M. and R.A. Putri. 2016. Manfaat Gambir (*Uncaria gambir Roxb*) sebagai antioksidan. *Jurnal Majority*, **5**(3), 129–133.
- [2] Alhakmani, F., S. Kumar and S.A. Khan. 2013. Estimation of total phenolic content, in-vitro antioxidant and anti-inflammatory activity of flowers of Moringa oleifera. *Jurnal Asian Pacific Journal of Tropical Biomedicine*, 3(8), 623–627.
- [3] Ayoola, G.A., H. Coker, Adesegun, B. Adepoju, K. Obaweya, E. Ezennia and Atangbayila. 2008. Phytochemical screening and antioxidant activities of some selected medicinal plants used for malaria therapy in Southwestern Nigeria. Research Article. *Tropical Journal of Pharmaceutical Research*, 7(3), 1019–1024.
- [4] Dhurhania, C. M. and N. Agil. 2018. Uji kandungan fenolik total dan pengaruhnya terhadap aktivitas antioksidan dari berbagai bentuk sediaan sarang semut (*Myrmecodia pendens*). Jurnal Farmasi dan Ilmu Kefarmasian Indonesia, 5(2), 62–68.
- [5] Firdiyani, F., W.A. Tri and F.M. Widodo. 2015. Ekstraksi senyawa bioaktif sebagai antioksidan alami *spirulina plantensis* segar dengan pelarut yang berbeda. *Jurnal Pengelolahan Hasil Perikanan Indonesia*, **18**(1), 28-37.
- [6] Guerrero, J.C., L.P. Ciampi, A.C. Castilla, F.S. Medel, H.S. Schalchli, E.U. Hormazabal. 2010. Antioxidant capacity, anthocyanins, and total phenols of wild and cultivated berries in chile. *Chilean Journal of Agricultural Research*, **70**(4), 537–544.
- [7] Hala, Y. and A. Ali. 2020. Kandungan total fenol dan kapasitas antioksidan buah lokal Indonesia sebelum dan setelah pencampuran. *Prosiding Seminar Nasional Biologi FMIPA UNM*.
- [8] Hok, K.T., S. Wiwit, I. Wenny, E.S. Felycia. 2017. Pengaruh suhu dan waktu pemanasan terhadap kandungan vitamin A dan C pada proses pembuatan pasta tomat. Jurnal Widya Teknik, 6(2), 111–120.
- [9] Kusumah, S.H., A.P. Suci, M. Laila. 2021. Uji aktivitas antioksidan buah dan sirup markisa ungu menggunakan metode DPPH. *Jurnal Fakultas Teknik*, **2**(1), 25-32.
- [10] Kusumastuty, I. 2014. Sari buah markisa ungu mencegah peningkatan mda serum tikus dengan diet aterogenik. *Indonesian Journal of Human Nutrition*, **2**(1), 48–59.
- [11] Manshur, H.A. and A.R. Hiya. 2020. Pengaruh pemberian sari buah markisa ungu (*Passiflora Edulis* sims) terhadap ketebalan dinding aorta tikus (*Rattus norvegicus* Strain Wistar) yang diberi diet aterogenik. JKK, 2(1), 1–16.
- [12] Mappanganro, N. 2013. Pertumbuhan tanaman stroberi pada berbagai jenis dan konsentrasi pupuk organik cair dan urine sapi dengan sistem hidroponik irigasi tetes. Jurnal Biogenesis, 1(2), 123–132.
- [13] Masi, R., E.D. Novaty and W.B.Y. Cri. 2015. Peningkatan kualitas produksi stroberi melalui pemanfaatan bio-slurry cair. *J. Agrotan*, **1**(1), 45–56.
- [14] Mu'nisa, A., Y. Hala and A. Muflihuna. 2017. Analysis of phenols and antioxidants infused sappan wood (*Caesalpiniasappan* L.). *International Journal of Scientific Development* and Research (IJSDR), 2(9), 89–93.
- [15] Muhlisyah, N., M. Cut, F.W. Baiq, R.A. Isna. 2014. Preparasi kromosom fase mitosis markisa ungu (*Passiflora edulis*) varietas Edulis Sulawesi Selatan. *Jurnal Biogenesis*, 2(1), 48–55.
- [16] Puspitasari, E. and Y.N. Indah. 2016. Kapasitas antioksidan ekstrak buah salak (Salacca (Gaertn.) Voss) varian gula pasir menggunakan metode penangkapan radikal DPPH. Jurnal Pharmacy, 13(01), 383–390.
- [17] Roosa, V., A.S. Karyawati and D. Armita. 2019. Pengaruh kadar air tanah dan pemupukan MgSO 4 terhadap pertumbuhan tanaman stroberi (*Fragaria x ananassa Duch*). Jurnal Produksi Tanaman, 7(8), 1401–1409.
- [18] Simorangkir, C.A., A. Supriyanto, W.E. Murdiono and Nihayati, E. 2017. Pemberian pupuk urin kelinci (*Leporidae*) dan KNO3 pada pertumbuhan dan hasil tanaman stroberi

(Fragaria sp.). Jurnal Produksi Tanaman, 5(5), 782–790.

- [19] Ukhty, N. 2018. Komponen metabolit sekunder dan aktivitas antioksidan Spirulina fusiformis yang dikultur pada media campuran (pupuk R1, urea dan katalisis). Jurnal Perikanan Tropis, 5(2), 161–168.
- [20] Wirasti. 2019. Penetapan kadar fenolik total, flavonoid total dan uji aktivitas antioksidan ekstrak daun benalu petai (*Scurrula atropurpurea Dans.*) beserta penapisan fitokimia. *Journal of Pharmaceutical and Medical Sciences*, 4(1), 1–5.
- [21] Yusmarini, Emrinaldi and S.J. Vonny. 2015. Karakterisasi mutu kimiawi, mikrobiologi dan sensori sari buah campuran nanas dan semangka. Jurnal Teknologi dan Industri Pertanian Indonesia, 7(1), 18-23.

## turnitin<sup>°</sup>

### • 19% Overall Similarity

Top sources found in the following databases:

- 15% Internet database
- Crossref database
- 14% Submitted Works database
- 13% Publications database
- Crossref Posted Content database

#### TOP SOURCES

The sources with the highest number of matches within the submission. Overlapping sources will not be displayed.

aca.unram.ac.id	1%
journal.uad.ac.id	<1%
ojs.unm.ac.id	<1%
<b>Kumar Sagar, Manoj, Kumud Upadhyaya, and Poonam Rishi</b> <sup>Crossref</sup>	shwar. "Qu <1%
ocs.unism.ac.id Internet	<1%
eprints.utm.my	<1%
journal.uin-alauddin.ac.id	<1%
<b>ijsrp.org</b> Internet	<1%

## turnitin<sup>®</sup>

9	mdpi.com Internet	<1%
10	sumerianz.com Internet	<1%
11	Clarkston Community Schools on 2023-05-05 Submitted works	<1%
12	Sarah L. Molyneux, Carolyn E. Lister, Geoffrey P. Savage. "An investiga Crossref	<1%
13	Padjadjaran University on 2022-05-13 Submitted works	<1%
14	S Prahastuti, M Hidayat, S T Hasianna, W Widowati, A Amalia, D T Yuse Crossref	<1%
15	citeseerx.ist.psu.edu Internet	<1%
16	eudl.eu Internet	<1%
17	ejournal.unib.ac.id	<1%
18	ubu.ac.th Internet	<1%
19	<b>cmuj.cmu.ac.th</b> Internet	<1%
20	College of Education for Pure Sciences/IBN Al-Haitham/ Baghdad Univ Submitted works	<1%

Coventry University on 2022-08-12 Submitted works	<1%
<b>Farah Fatimah, Natalia Christin Larasati, Rumpoko Wicaksono, Rifda N</b> <sup>Crossref</sup>	<1%
The University of Manchester on 2012-11-21 Submitted works	<1%
online-journal.unja.ac.id	<1%
m.jtmtg.org Internet	<1%
Sri Sathya Sai Institute of Higher Learning on 2017-04-03 Submitted works	<1%
jonuns.com Internet	<1%
Sobha Kota, Vayunandana Rao Govada, Ratna Kumari Anantha, Mahen <sup>Crossref</sup>	<1%
University of Reading on 2013-09-15 Submitted works	<1%
repository.lppm.unila.ac.id	<1%
<b>smujo.id</b> Internet	<1%
Asian Institute of Technology on 2009-05-06 Submitted works	<1%

Nour Al Asaad, Dima Al Diab. "Antioxidant Activity and Phenolic Conte Crossref	<1%
UNITED WORLD COLLEGE IN MOSTAR on 2020-03-28 Submitted works	<1%
University of Mauritius on 2022-05-20 Submitted works	<1%
Vels University on 2019-02-13 Submitted works	<1%
e-journal.undikma.ac.id	<1%
youblisher.com Internet	<1%
Ansar, Nazaruddin, AD Azis. "Effect of vacuum freeze-drying condition Crossref	<sup>.</sup> <1%
Fekadu Adimasu Abdi, Habtamu Fekadu Gemede, Ebisa Olika Keyata. " Crossref	<1%
Jorge E. Angulo-López, Adriana C. Flores-Gallegos, Juan A. Ascacio-V Crossref	<1%
The Robert Gordon University on 2019-04-08 Submitted works	<1%
Universiti Malaysia Pahang on 2017-04-11 Submitted works	<1%
Universiti Sultan Zainal Abidin on 2023-05-10 Submitted works	<1%

45	ejournal.undip.ac.id	<1%
46	innspub.net Internet	<1%
47	journal.trunojoyo.ac.id	<1%
48	repositori.usu.ac.id Internet	<1%
49	worldwidescience.org	<1%
50	<b>ijpbp.com</b> Internet	<1%
51	science.gov Internet	<1%
52	<b>尹 2012-08-02</b> 提交至 Higher Education Commission Pakistan             Submitted works	<1%
53	Cordova, F.M., S. Zibadi, and R.R. Watson. "Antioxidant and Anti-Inflam Crossref	<1%
54	Daniel Tua Purba, Addion Nizori, Dian Wulansari. "Effect of Concentrati Crossref	<1%
55	Southern Luzon State University on 2022-01-13 Submitted works	<1%
56	Udayana University on 2020-10-01 Submitted works	<1%

57	Universidad Nacional de Colombia on 2018-01-15 Submitted works	<1%
58	Zainal, A Laga, Heriadi. "The effect of encapsulant type on physical an Crossref	<1%
59	Eastern Institute of Technology on 2021-08-09 Submitted works	<1%
60	The Scientific & Technological Research Council of Turkey (TUBITAK) Submitted works	<1%
61	fpptijateng on 2023-03-13 Submitted works	<1%
62	<b>Yanfang Li, Zhihao Liu, Gillian Manka Tamia, Xiaohua He et al. "Soluble</b> Crossref	<1%

Excluded from Similarity Report	
<ul><li>Bibliographic material</li><li>Manually excluded text blocks</li></ul>	<ul> <li>Manually excluded sources</li> </ul>
EXCLUDED SOURCES	
Risma Eva Cahyanti, Yusminah Hala, A. M Crossref	u'nisa. "Determination of total phen 80%
researchgate.net	19%
Universiti Teknologi Malaysia on 2021-05 Submitted works	-03 7%
eprints.unm.ac.id	5%
iopscience.iop.org	3%
semanticscholar.org	2%
A Andasuryani, P W Zainal, I Ifmalinda. "C Crossref	hemical characteristic of sweet pas 1%
Xiang-hao Zhu, Zhen-hua Duan, Yu-xia Ya Crossref	ng, Xin-hui Huang, Cheng-ling Xu, Zh 1%
Yiping Dong, Han Liu, Jing Lu, Xuemei Per Crossref	ıg, Wanjia Tang, Yi Tang. "Comparati <1%
Suarni, Anna Sulistyaningrum, Muh. Aqil. Crossref	'The utilization of young-harvested p<1%



E P Tenriawaru, Suharjono, T Ardyati, E Zubaidah. "Diversity and the potency <1% Crossref
C Wibowo, R Wicaksono, P Haryanti, DM Irawan, SB Sulistyo, A Fatoni. "Applic <1% <sup>Crossref</sup>
jglobal.jst.go.jp <1% Internet
Agung Gunawan, Yusminah Hala, Alimuddin Ali, Oslan Jumadi, Muhammad Ju Crossref
Universitas Sebelas Maret on 2023-05-16 <1% Submitted works
EXCLUDED TEXT BLOCKS
IOP Conference Series: Earth and Environmental SciencePAPER • OPEN ACCESSY ia-petabox.archive.org
Development strategy of passion fruitagro-industry: evidence from South www.abacademies.org
<b>Sulawesi, IndonesiaR A Nadja, J Langkong, A Amrullah et al</b> Xiang-hao Zhu, Zhen-hua Duan, Yu-xia Yang, Xin-hui Huang, Cheng-ling Xu, Zhi-zhuo Huang. "Development of
<b>Isolation and characterization of LacticAcid Bacteria (Lactobacillus sp) fromstraw</b> R D Hastuti, I Waspada, P W Wirawan, N Bahtiar. "Designing computer-assisted problem-based learning (CA
<b>Development of passion fruit juicebeverageXiang-hao Zhu, Zhen-hua Duan, Yu-xia</b> Andasuryani, Ifmalinda, V Derosya, D Syukri. "The Effect of Moisture on the Yield of Sweet Passion Fruit (Pa
To cite ia-petabox.archive.org



#### 2nd ICFST 2021IOP

Marliana S. Palad, Aminah. "The effect of biological fertilizer application on interest amount and relative wa...

## Determination of total phenolic content and antioxidantactivity of fruit mix from M...

Xiang-hao Zhu, Zhen-hua Duan, Yu-xia Yang, Xin-hui Huang, Cheng-ling Xu, Zhi-zhuo Huang. "Development of...

### Dept, Math and Natural Science Faculty, Makassar University State, Indonesia Email

Yusminah Hala. "The effect of nitrogen-fixing bacteria towards upland rice plant growth and nitrogen conten...

### Content from this work may be used under the terms of the Creative Commons Att...

ia-petabox.archive.org

### 2nd ICFST 2021IOP

Marliana S. Palad, Aminah. "The effect of biological fertilizer application on interest amount and relative wa...

### PublishingIOP

ia-petabox.archive.org

### 2nd ICFST 2021IOP

Marliana S. Palad, Aminah. "The effect of biological fertilizer application on interest amount and relative wa...

### PublishingIOP

ia-petabox.archive.org

#### 2nd ICFST 2021IOP

Marliana S. Palad, Aminah. "The effect of biological fertilizer application on interest amount and relative wa...

### PublishingIOP

ia-petabox.archive.org

#### 2nd ICFST 2021IOP

Marliana S. Palad, Aminah. "The effect of biological fertilizer application on interest amount and relative wa...

### PublishingIOP

ia-petabox.archive.org



#### 2nd ICFST 2021IOP

Marliana S. Palad, Aminah. "The effect of biological fertilizer application on interest amount and relative wa...

#### PublishingIOP

ia-petabox.archive.org

#### 2nd ICFST 2021IOP

Marliana S. Palad, Aminah. "The effect of biological fertilizer application on interest amount and relative wa...

#### PublishingIOP

ia-petabox.archive.org

#### 2nd ICFST 2021IOP

Marliana S. Palad, Aminah. "The effect of biological fertilizer application on interest amount and relative wa...

#### PublishingIOP

ia-petabox.archive.org

#### 2nd ICFST 2021IOP

Marliana S. Palad, Aminah. "The effect of biological fertilizer application on interest amount and relative wa...

#### PublishingIOP

ia-petabox.archive.org

#### PublishingIOP

ia-petabox.archive.org

#### Determination

V I Belevtsova, V N Sorokopudov, O A Sorokopudova. "Monitoring of harmful objects of strawberry in the co...

#### antioxidant activity of fruit mix from Malino, Gowa

V I Belevtsova, V N Sorokopudov, O A Sorokopudova. "Monitoring of harmful objects of strawberry in the co...

#### 

www.breeam.com

#### ◎ i?◎ i?◎ i?◎ i?◎ i?◎ i?◎ i

assets.kpmg.com

🔊 turnitin

#### ◎ i? ◎ i?◎ i?◎ i?◎ i?◎ ◎ i?2.3

edepot.wur.nl

#### 0.5

University of Surrey on 2015-05-12

#### mg/ml

www.thaiscience.info

## 100 µl Folin-Ciocalteu reagent were added to

University of Birmingham on 2012-08-17

#### 5 ml of distilled water

eprints.undip.ac.id

#### 20 µl was

Cranfield University on 2009-05-22

#### After that, 300 µl ofsodium carbonate

cyberleninka.org

#### V/M

University College London on 2014-09-29

#### V: Volume of

prr.hec.gov.pk

#### 

core.ac.uk

#### ⊠ i?⊠ i?⊠ i?⊠ i?⊠ i

libreria.unellez.edu.ve



#### The free radical scavenging activity of the

Qian, J.. "Reduction of risk factors for cardiovascular diseases in African Americans with a 12-week nutriti...

#### can beseen in Table 1

online-journal.unja.ac.id

#### The same letter

smujo.id

#### Purple passion fruit

Sri Sathya Sai Institute of Higher Learning on 2017-04-03

#### purple passion fruit

Sri Sathya Sai Institute of Higher Learning on 2017-04-03

#### 38

repository.lppm.unila.ac.id

#### can be obtained in synthetic and natural forms. Syntheticantioxidants such as buth...

S Prahastuti, M Hidayat, S T Hasianna, W Widowati, A Amalia, D T Yusepany, R Rizal, H S W Kusuma. " Antio...

#### contain vitamin C, vitamin E, beta-carotene and

www.allvitalpoints.com

#### purple passion fruit (Passiflora edulis

Sri Sathya Sai Institute of Higher Learning on 2017-04-03

#### purple passion fruit (Passiflora edulis

Sri Sathya Sai Institute of Higher Learning on 2017-04-03

#### a reddish-brown precipitate

A Z Yusuf, A Zakir, Z Shemau, M Abdullahi, S A Halima. "Phytochemical analysis of the methanol leaves extr...

#### and left for

cyberleninka.org



#### alkaloids, flavonoids, triterpenoids

R Yuniarti, S Nadia, A Alamanda, M Zubir, R A Syahputra, M Nizam. " Characterization, Phytochemical Screen...

#### can be seen in Table 2. Table 2

Hanafi H, Candra Irawan, Septilina Melati Sirait, Lilis Sulistiawaty, Sri Redjeki Setyawati. "Toxicity Test with B...

#### Antioxidant activity

T Agnes, I Suhaidi, E Yusraini. "Effect of comparison of roselle flower petals extract with passion fruit juice a...

#### the pH value of pineapple juice

Herlina, , Triana Lindriati, Yhulia Praptiningsih, and Cicik Meilinda Suciani. "Use of Crude Extract Water-Solub...

#### purple passion fruit (Passiflora edulis

Sri Sathya Sai Institute of Higher Learning on 2017-04-03

#### purple passion fruit (Passiflora edulis

Sri Sathya Sai Institute of Higher Learning on 2017-04-03

#### The antioxidant activity of the

jurnalfkip.unram.ac.id

#### mg GAE/g

Sarah L. Molyneux, Carolyn E. Lister, Geoffrey P. Savage. "An investigation of the antioxidant properties and ...

#### content oftomato (Solanum lycopersicum

National University of Singapore on 2020-03-23

#### showed that the total phenolic content of

Cranfield University on 2009-05-22